

RTP[®] Bill Pay Implementation Guide

Version 5.0

Nov 2021



Change Log Changes from Version 4.0 to Version 5.0

Page No.	Change in Content	Comments				
3	Content updated for recommended approach for FIs					
6	Language updated on Bill Pay Prerequisites Across Roles to reflect latest information					
7-10	New points added and language updated on RTDDA Bill Pay Launch Requirements based on recent discussions					
13, 35-36	Language updated based on latest guidance on Expiry date					
57	Updated guidance for biller when already issued RfP is canceled by them					
61	New slide on Expiry date guidance added					
63	Language updated based on latest guidance on Biller ID					
68	Updated the proposed approach for RTP® Bill Pay product launch					



Executive Summary

RTP[®] Bill Pay Implementation Guide has been developed to help all early adopters be successful in their RTP Bill Pay production launch

RTP Path to Full Scale Production Launch-

- TCH has defined a set of prerequisites that all stakeholders within the RTP value chain Biller, Biller's FI, Customer's FI, and the Customer may consider in order to successfully launch and enable the use RTP[®] Bill Pay services
- With the help of several working group discussions over the last two years with participating FIs, TCH has outlined a list of high-level bill pay launch requirements across different stages of the bill pay journey (RfP initiation, Approving Payment Instructions, FI / Biller Payment Posting, Payment Acknowledgment, Returns), which are expected to aid early adopter FIs provide their customers with a consistent RTP Bill Pay product experience
 - In addition, each participant must adhere to the <u>RTP Operating Rules</u> when sending payments or messages through the RTP network
- To support the FIs through their Bill Pay journey, 7 scenarios (both positive and exception scenarios) have been outlined to provide guidance to participants, and ensure that they're adequately prepared to enable RTP[®] for their customers/biller clients
- The recommended approach for FIs is to follow a phased path to ensure a successful production launch for RTP® Bill Pay-
 - Pre-production Test basic RTP[®] bill pay functionalities in internal test environment and ensure FI application(s) meet all RTP[®] message formatting and interface requirements
 - Production Validation Test end-to-end flow (including positive and exception scenarios) over a round trip transaction in production environment with a small/limited customer cohort
 - **Product Launch** Launch RTP[®]- RfP capability to all customers that can receive RfPs from participating billers and send credit transfers

This module lays out the approach, requirements, and scenario guidelines that FIs may leverage to best prepare for their RTP® production launch

Table of Contents

Bill Pay Launch Requirements	5
Bill Pay Prerequisites across roles	6
RTDDA Bill Pay Launch Requirements	7-10
Summary of Bill Pay Process Guidelines	11
List of Process Flows – Happy Path and Exception Scenarios	12
Summary of Guidance on Exception Scenarios	13-15
Detailed Bill Pay Process Flows and Sample Prototype Screens	16
Scenario 1- Payment Successful	17-31
Scenario 2- Customer Unable to Receive an RfP	32-34
Scenario 3- Customer Ignores/Declines an RfP	35-40
Scenario 4-RTP Payment Fails/ Gets Rejected	41-44
Scenario 5- Customer Schedules a Payment	45-54
Scenario 6- Customer Makes an Erroneous Payment	55-56
Scenario 7-Biller Cancels an Already Issued RfP	57-59
Other Design Topics and Guidelines	60
Phased Approach for RTP [®] Bill Pay Production Launch	67
Proposed Approach for RTP [®] Bill Pay Production Launch	68
Appendix	69

Note: This document does not provide legal or compliance advice and should not be relied on as such. As with any new product or service, each RTP Participant should engage its own counsel and compliance professionals to conduct its own review of the risks, compliance obligations and other relevant legal issues that RTP, including sending and/or receiving Requests for Payment, may implicate.



Bill Pay Launch Requirements



Bill Pay Prerequisites Across Roles



- The biller has **identified the preferred customer cohort** and enrolled them for RfPs
- Biller has the necessary infrastructure to be able to send RfPs to end customers via their FI, and accept payments via RTP®
- The biller has acquired bank account details of the customer to initiate an RfP
- For privacy purposes, the biller may consider providing a **disclaimer** (when a customer signs up for RTP® as a payment method with the biller) that the bill will be delivered and available to all persons who have access to the bank account (For e.g., all joint account holders)

CH Confidentia



- ✓ Biller's FI has access to RTP[®] v2.9 or higher
- Biller's FI follows appropriate processes to **enable RfP functionality for billers** (conducting due diligence, updating legal terms, complying with RTP® rules etc.)
- ✓ The biller's Fl is enabled to send RfP and track RfP requests
- The biller's FI has the capability to receive credit transfers using the RTP[®] network
- The biller's FI has individually determined the pricing and other T&Cs for its biller customer
- Biller's FI must implement documented procedures to perform risk based due diligence on a biller that seeks to initiate RfPs and comply with other applicable rules*



- Customer's FI has access to RTP[®] v2.9 or higher
- Customer's Fl is enabled to receive and respond to RfP requests
- Customer's FI has the capability to make credit transfers via RTP[®] network
- Customer's FI must authenticate the customer in accordance with the RTP[®] rules
- Customer's FI has a digital interface enabling the customer to view and respond to an RfP
- Customer's FI must utilize fraud and risk-screening measures prior to submitting a Payment Message to the RTP® System
- Customer's FI has updated its T&Cs / disclaimers for its customers to use RTP[®]



- Customer has provided necessary credentials (RT and DDA number) to the biller to send an RfP
- The customer FI account is **digitally** enabled
- The customer has not opted out of receiving RfPs from the biller/all billers

*See RTP® Rules and Requirements for Request for Payment Customers Schedule

RTDDA Bill Pay Launch Requirements (1/4)

Development Effort

						LJJOIL
Step	Reqmt. No.	Requirement Description	Required for Initial Phase*?	Cust. Fl	Biller Fl	Biller
	1.	Ability to verify if the biller meets the FI's RfP eligibility criteria, including with respect to the RTP Rules and Requirements for Request for Payment Customers	\checkmark	NA	Y	NA
	2.	Ability to provide the biller with an interface [batch or API – FI's discretion] to enter payment details to initiate an RfP	\checkmark	NA	Y	NA
	3.	Ability of the biller's FI to validate the eligibility of the customer's FI to receive RfPs [e.g., valid routing no., RfP receive enabled, and currently active on the network]	\checkmark	NA	Y	NA
Initiate RfP	4.	Ability of the customer's FI to communicate back to the biller's FI if an RfP cannot be accepted and/or presented to the customer, along with appropriate reason code		Y	NA	NA
	5.	Ability of the biller's FI to communicate back to the Biller if a customer is unable to receive an RfP along with appropriate reason code		NA	Y	Y
	6.	Ability of the biller's FI to communicate back to the Biller if a customer is unable to receive an RfP along with appropriate reason code and if enabled, ability for biller to determine number of consumers eligible to receive RfP	\checkmark	NA	Y	Y
	7.	Ability of the biller to maintain a record in customer's bill pay preferences in case an RfP cannot be delivered [as indicated by the biller's FI]		NA	NA	Y
	8.	Ability of the customer's FI to a uthenticate the customer as per RTP® operating rules on enabled digital channels [as in current state]	\checkmark	Y	NA	NA
	9.	Ability of the customer's FI to validate customer's details and receive an RfP [e.g., valid bank account no., has not opted out, is digitally enabled]	\checkmark	Y	NA	NA

Note: To access the latest version of the operating rules, please refer to the following link: <u>RTP Operating Rules, TCH</u>

*Scope of initial phase may vary based on alignment among customer FI, biller FI and the biller N = No additional dev may be needed ; Y = Additional dev may be needed ; NA = Not applicable

In

RTDDA Bill Pay Launch Requirements (2/4)

Development Effort

			Development Lj				
Step	Reqmt. No.	Requirement Description	Required for Initial Phase?	Cust. Fl	Biller Fl	Biller	
-	10.	Ability to notify a customer that an RfP has been received [email/push notification/etc.]	\checkmark	Y	NA	NA	
	11.	Ability for a customer to opt out of receiving RfPs from a particular biller [FI's discretion to provide opt out at customer level or at an account level]	\checkmark	Y	NA	NA	
	12.	Provide customer the option to a ccess an RfP through a digital interface supported by his/her FI [app or browser – FI's discretion]	\checkmark	Y	NA	NA	
	13.	Ability to display all necessary fields like a mount due, due date, biller name, customer name, customer's account no. [masked if needed] once the RfP is opened	\checkmark	Y	NA	NA	
	14.	Ability to provide a link to view the detailed bill statement [TCH Document Services]		Y	NA	Y	
	15.	Allow billers to indicate when a full payment is required vs. when a variable amount is allowed [max, min, without cap etc.]		NA	Y	NA	
itiate RfP	16.	Ability of the biller's FI to send RfP status messages to billers in their preferred format and time – daily/real time/any other frequency based on existing banking relationship	\checkmark	NA	Y	NA	
	17.	Ability of the customer's FI to send a reminder closer to due date and / or when an existing RfP is overdue [Channel of notification and frequency will be based on customer preferences]	\checkmark	Y	NA	NA	
	18.	In case of a joint customer bank account , customer's FI should implement appropriate practices and legal terms to govern presentation of RfPs [At FI's discretion based on their internal customer enrollment process. For e.g., If one RfP is paid by one account holder, the RfP may appear 'paid' to both account holders]		Y	Y	Y	
	19.	Ability to keep an RfP open till the expiration date set by the biller [RTP 2.9 specs allow the biller to set an expiration date in an RfP]	\checkmark	Y	NA	NA	
	20.	Allow billers to cancel an existing RfP	\checkmark	NA	Υ	NA	
	21.	Ability to display a cancelled RfP in 'read only' mode	\checkmark	Y	NA	NA	

Note: To access the latest version of the operating rules, please refer to the following link: <u>RTP Operating Rules, TCH</u>

N = No additional dev may be needed ; Y = Additional dev may be needed ; NA = Not applicable

TCH Confidential

*Document Services provided by The Clearing House <Link to available documentation>

RTDDA Bill Pay Launch Requirements (3/4)

Development Effort

Step	Reqmt. No.	Requirement Description	Required for Initial Phase?	Cust. Fl	Biller Fl	Biller
	22.	Ability of the customer's FI to display available and accessible account balance to the customer [for 'pay now' feature – up to FI's discretion to show the balance before initiating the payment transaction and/ or after the payment]	\checkmark	Y	NA	NA
	23.	Ability for a customer to ignore an RfP. For e.g., Customer FI can mark the RfP as dismissed if the customer takes no action and the RfP expires	\checkmark	Y	NA	NA
Approvo	24.	Ability for a customer to reject / decline an RfP and a bility to send the rejection response from Consumer to Biller		Y	NA	NA
Approve Payment Instructions	25.	Ability for the customer to set exact date and time of the payment [fullor partial] for an RfP to help them with their financial planning		Y	NA	NA
	26.	Ability to send information regarding scheduled payments to the biller's FI		Y	NA	NA
	27.	Ability to send information regarding scheduled payments to the biller		NA	Y	NA
	28.	Ability for the customer to select appropriate payment method (credit, checking account etc.) to make a payment to an RfP. The DDA account number should only serve as an ID to route the RfP to the appropriate customer, and not as the sole method to make a payment	\checkmark	Y	NA	NA
Payment Posting	29.	Ability to make the funds immediately available to the biller's account [in real time per SLA]	\checkmark	NA	Y	NA
	30.	Ability to immediately post a payment received to customer's service account by the biller *		NA	NA	Y

Note: To access the latest version of the operating rules, please refer to the following link: RTP Operating Rules, TCH

N = No additional dev may be needed; Y = Additional dev may be needed; NA = Not applicable

TCH Confidential © 2021 The Clearing House Payments Company L.L.C.

9

RTDDA Bill Pay Launch Requirements (4/4)

Development Effort

Step	Regmt.	Requirement Description	Required for	Cust.	Biller	Biller
-	No.	· · ·	Initial Phase?	FI	FI	
Payment Acknowled gement	31.	Ability of the biller to send payment acknowledgement to the customer in real time* along with a payment confirmation# in response to payment notification from FI		NA	NA	Y
	32.	Ability to show payment sent message [visually in the customer's banking digital interface] as soon as the payment is made (based on bank-to-bank acknowledgement message)	\checkmark	Y	NA	NA
	33.	Ability to show payment acknowledgement notification [visually in the customer's banking digital interface] as soon as the payment is updated by the biller * on the customer service account	\checkmark	Y	NA	NA
Request for Return of Funds	34.	Ability for a customer to send a Request for Return of Funds through the customer bank	\checkmark	Y	NA	NA
	35.	Ability of the biller to receive Request of Return of Funds through the biller bank	\checkmark	NA	Y	Y
	36.	Ability of the biller to send acceptance/rejection for the Request for Return of Funds [based on biller's internal refund policies and requirements]	\checkmark	NA	Y	Y
	37.	Ability of the biller to initiate a credit transfer in response to the Request for Return of Funds in real time (in case it is accepted)	\checkmark	Y	Y	Y

Note: To access the latest version of the operating rules, please refer to the following link: RTP Operating Rules, TCH

N = No additional dev may be needed; Y = Additional dev may be needed; NA = Not applicable

TCH Confidential © 2021 The Clearing House Payments Company L.L.C. 10

Summary of Bill Pay Process Guidelines



© 2021 The Clearing House Payments Company L.L.C. 11

Bill Pay Process Flows





Summary – Guidance on Scenarios (1/3)

Scenario	Description	Guidance for FIs
1. Payment Successful	After customer requests the biller for an RfP, he/s he receives the RfP via his/her digital banking interface and makes a successful payment for that RfP	 FI may process the RTP payment (BAU)
2. Customer Unable to Receive RfP	 A customer may not be a ble to receive RfPs due to several reasons. For example: Customer's FI is not enabled to receive RfPs or send RTP payments Customer may have opted out from receiving RfPs from all billers, or RfPs from a particular biller Customer is not digitally enabled with his/her FI 	 The customer may not be able to use RTP as a payment method to make bill payments, until their FI is RTP payment enabled If the customer has opted out from receiving RfPs from a particular biller, the customer FI may consider guiding them to update preferences to start receiving RfPs from that biller If the customer is not digitally enabled, the FI may consider advising on next steps to enable customer digital enablement, and set up preferences
3. Customer Ignores/ Declines an RfP	 A customer may ignore/decline an RfP for any reason, including: Customer has made a payment in full through another channel Customer does not recognize the biller The requested amount is different from the invoice amount, or the customer has paid partially through another channel 	 If the customer has made a payment in full through another channel and ignores the RfP received, the RfP would become unactionable beyond the expiry date* (or date and time) set by the biller If a customer ignores an RfP because they cannot recognize the biller, the FI should check whether the customer has requested to receive RfPs from that biller If a customer has paid partially or if the requested a mount is different from the invoice amount, biller may cancel the already issued RfP and send a new / reissued RfP based on updated invoice details

*Note – Expiry date is a mandatory field set by the biller. RTP message specification allows the biller to enter date or both date and time

for this field. When using both date and time, they are encouraged to set expiry date/time such that pay by date (Requested Execution Date) precedes expiry date. This would help ensure a good and consistent customer experience

Summary – Guidance on Scenarios (2/3)

S	cenario	Description		Guidance for FIs
	TP Payment Fails ets Rejected	 A customer's RTP payment may fail / get rejected due to the following reasons - a) Technical problem at the customer's FI/Sending Participant or the biller's FI/Receiving Participant (e.g., FI not live on the RTP network when the payment is initiated) b) Specific conditions set up by the biller for the RfP sent (e.g., biller doesn't accept payments for an amount that exceeds the amount due) 	•	If the payment cannot be made due to an FI's technical issue, the FIs may try processing the payment again based on their retry process, along with sending the appropriate customer communication If the payment still fails, customer may be advised to try again later If the payment fails due to specific conditions set up by the biller, customer FI may communicate the rejection reason and advise the customer on next steps
	ustomer edules a Payment	A customer may choose to schedule a payment if he/she does not want to pay it immediately, providing him / her with better control and flexibility. Once the payment is scheduled, a credit transfer is made to the biller as per the date selected by the customer	•	FI may process the RTP payment (BAU) on the scheduled date
an E	Customer Makes Erroneous ment	 Customers may make an erroneous payment in cases such as – Customer accidently adding a zero and paying more than was requested by the biller in the RfP Duplicate payment made (one through the RfP received, and another through a different payment channel) In such cases, the customer may seek a refund for the payment made in error 	•	FI may use the Request for Return of Funds process to request the Receiving FI to return the payment made in error (Consumers may have rights under Regulation E for errors caused by the Sending FIs) FI may also advise customers to reach out to the biller for refunds, which may be handled by billers based on existing business processes and policies. Billers should inform the customer about the refund status based on existing standard operating procedures
TCH Confiden	tial	•		standard operating proc

Summary – Guidance on Scenarios (3/3)

Scenario	Description	Guidance for Fls
7. Cancels an Already Issued RfP	 A biller may cancel an existing RfP under the following scenarios – Customer received an RfP with incorrect bill details (e.g., amount, date, etc.) Customer has already paid the bill partially through another channel. In this case, the biller may cancel the existing RfP, and reissue another RfP with the updated bill amount due 	 If an already issued RfP is cancelled by the biller, the customer may view the cancelled RfP but may not be able to respond to it with an RTP payment (the customer may make a payment based on next steps communicated by the biller)

Detailed Bill Pay Process Flows and Sample Prototype Screens

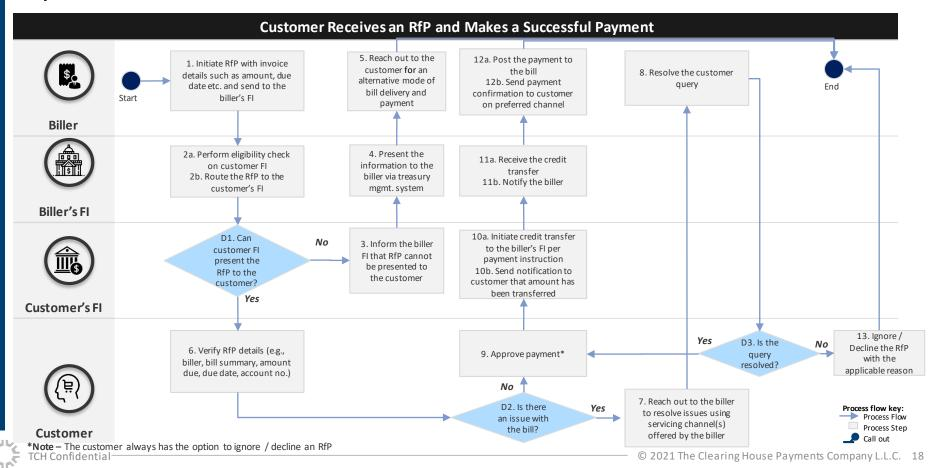


© 2021 The Clearing House Payments Company L.L.C. 16

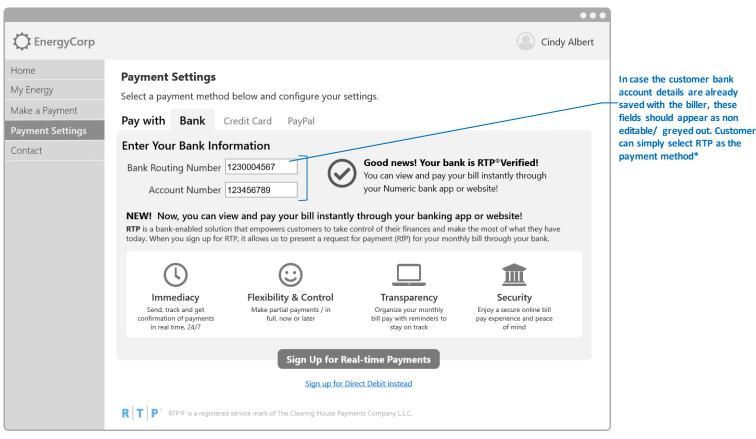
1. Payment Successful – Setting the Stage

	Customer Receives an RfP and Makes a Successful Payment							
ø	Context	After customer requests the biller for an RfP, he/she receives an RfP via his/her digital banking interface and makes a successful payment for that RfP						
	Prototype Link	Customer Receives an RfP and Makes a Successful Payment (Full Amount)						
		Payment Successful (Partial / Modified Amount)						
		Payment Successful (Minimum Amount)						

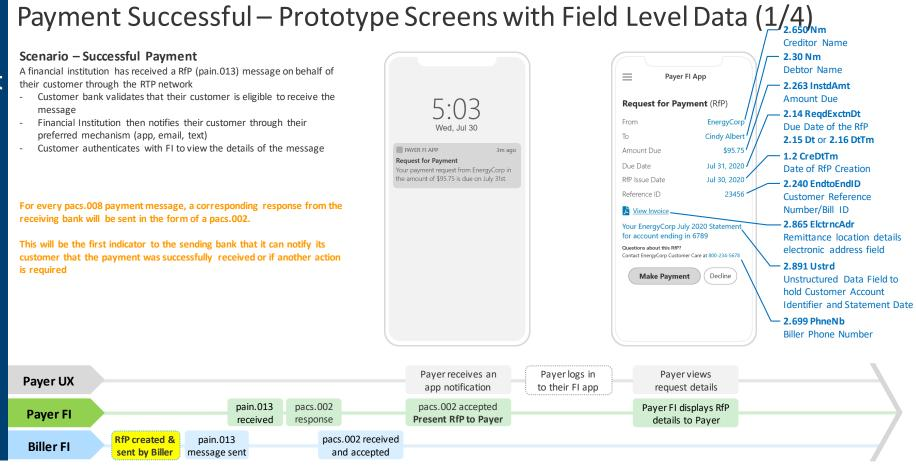
Payment Successful – Process Flow



Customer Requests for RfP at the Biller Website



*Note – If the customer has multiple accounts saved with their biller, they may be provided with a choice to select RTP for a specific bank account TCH Confidential



Prototy

TCH Confidential

C

cree

S

Φ

0

Payment Successful – Prototype Screens with Field Level Data (2/4)

 pain.013 message would contain account information available to biller, including account info supplied by the Payer when registering with the biller to receive RfPs

Funding source(s) presented by the Payer FI

C

e e

Scr

4

0

۵.

In the case where **PmtCond is leveraged** by the sender of the RfP for the purpose of setting the AmtModAllwd variable the customer FI should take the following action: **AmtModAllwd = True** -> make the amount field editable for the customer **AmtModAllwd = False** -> make the amount field not-editable for the customer

The **other conditions** would be: EarlyPmtAllwd = True GrnedPmtReqd = False

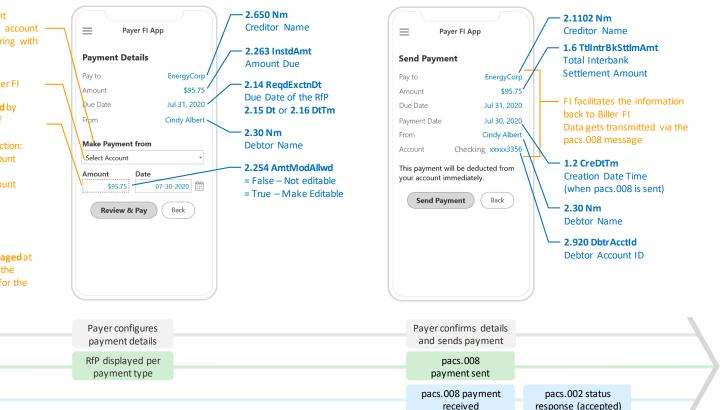
Payer UX

Payer FI

Biller FI

TCH Confidential

In the case where **PmtCond is not leveraged** at all and PmtCond is Null then by default the Amount field should be made editable for the customer



© 2021 The Clearing

Payment Successful – Prototype Screens with Field Level Data (3/4)



TCH Confidential

Payment Successful – Prototype Screens with Field Level Data (4/4)

When acknow inform pacs.C the ful

e n

cre

S Ð

d V

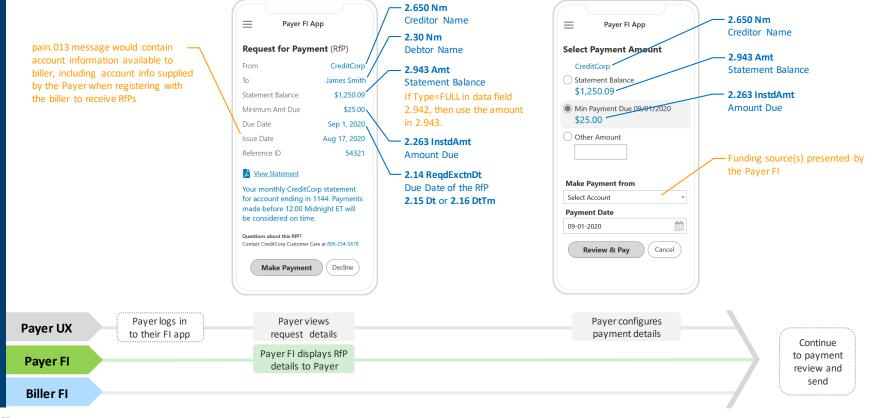
L.

0

4 0 L ۵.

When a camt.035 (payment acknowledgement) is received, information can be pulled from pacs.008 and/or pacs.002 to present the full details to the customer.	Payment Date Jul 30, 2020 5:05pm Confirmation Date Aug 1, 2020 8:00am Your payment has been received by EnergyCorp. Your confirmation number is 12345678. For more information regarding your payment, go to www.energycorp.com/account.	1.256 CreDtTm Creation date/time of payment acknowledgement 3.3 Ustrd Unstructured data field to hold Transaction ID	Payer FI App Payments EnergyCorp \$95 PAID 7/30 5:051 MovieStream \$10 PAID 7/23 11:34 / PAID 7/22 7:451 GymClub \$29 PAID 7/16 7:571 CreditCorp \$500 PAID 7/05 5:501 Tohn Doe \$25 PAID 7/04 11:15 /	75 From 79 To 79 Amount Due 00 Due Date 81 RfP issue Date 823 Reference ID 99 È View Invoi 99 View Invoi 90 È View Invoi 90 Ouestions about Contact EnergyCo 90 Pa MM Questions about Contact EnergyCo 90 Pa	Jul 31, 2020 e Jul 30, 2020 23456 ice Corp July 2020 Statement ending in 6789 this RIP? rp Customer Care at 800-234-5678 hyment History	
Payer UX	Payer views confirmation # and additional info		Payer views payment ir context of other RfPs		rs acknowledgement etails in RfP	13×13
Payer FI	pacs.002 status details displayed to Payer			RfP	details updated	KA KA
Camt.035 sent acknowledgement				© 2021 The Clea	aring House Paymen	End of process flow

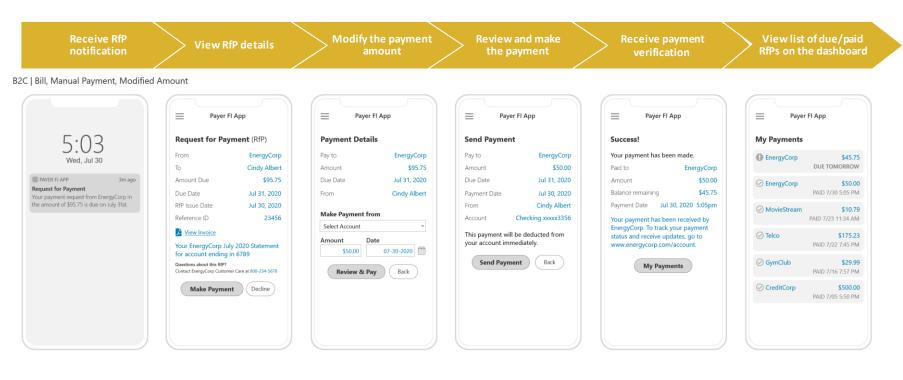
Payment Configuration for Minimum and Statement Balance



TCH Confidential

Ð

Payment Successful (Partial / Modified Amount) – Prototype Screens



C

cree

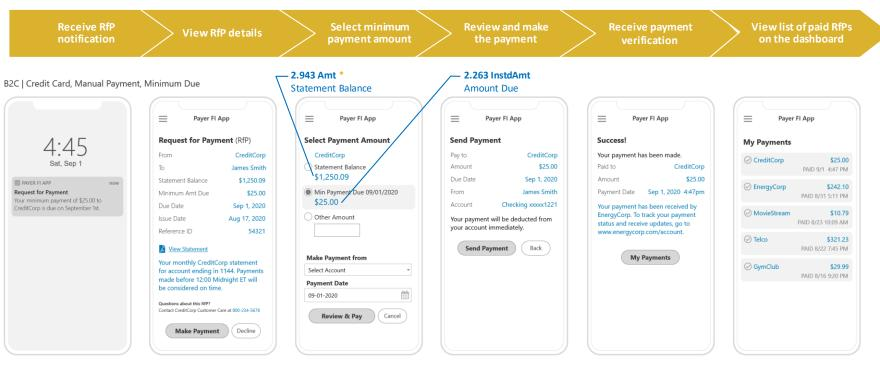
ype S

ot

rot

۵.

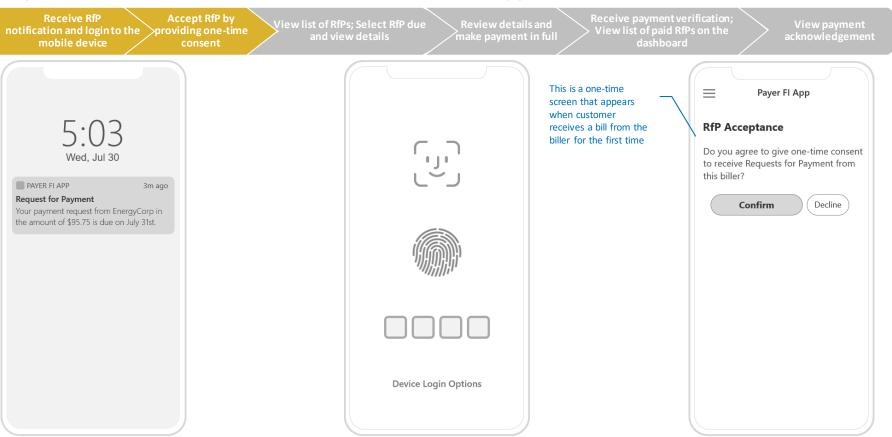
Payment Successful (Minimum Amount) – Prototype Screens



* If Type=FULL in data field 2.942, then use the amount in 2.943.



Payment Successful (Full Amount) – Prototype Screens (1/5)



Payment Successful (Full Amount) – Prototype Screens (2/5)

otification and login to the $>$ provi	ccept RfP by iding one-time consent	iew list of RfPs; Select RfP due and view details	Review details make payment	sand 💦 View	ive payment verification; v list of paid RfPs on the dashboard	View payment acknowledgement
= Payer	FI App			E Payer Fl	І Арр	
My Payments				Request for Payr	ment (RfP)	
EnergyCorp	\$95.75 DUE TODAY			From To	EnergyCorp Cindy Albert	
GasCorp	\$37.84 DUE TODAY			Amount Due Due Date	\$95.75 Jul 31, 2020	
⊘ UtiliCorp	\$121.50 PAID 7/22 5:23 PM			RfP Issue Date Reference ID	Jul 30, 2020 23456	
⊘ InternetBiz	\$79.40 PAID 7/27 5:15 PM			View Invoice Your EnergyCorp July		
⊘ MovieStream	\$10.79 PAID 7/22 8:01 PM			for account ending in Questions about this RfP? Contact EnergyCorp Custome		
⊘ Telco	\$175.23 PAID 7/22 7:45 PM			Make Payment	t Decline	
⊘ GymClub	\$29.99 PAID 7/16 7:57 PM					
⊘ CreditCorp	\$500.00					

e n

cre

e S

rototyp

۵.

Note: "My Payments" dashboard shown here represents the individual RfPs based on their status (due vs. paid). This is only one of the ways in which RfPs can be categorized. Fls can display RfP categorization in different ways (by biller, type, etc.) based on their preference

Payment Successful (Full Amount) – Prototype Screens (3/5)

fication and login to the providing one-time mobile device consent Payer FI App	View list of paid RfPs on the view details and make payment in full View list of paid RfPs on the dashboard acknowledgement
Pay toEnergyCorpAmount\$95.75Due DateJul 31, 2020FromCindy AlbertMake Payment fromSelect AccountImage: Colspan="2">Image: Colspan="2">Image: Colspan="2">Cindy AlbertMake Payment fromImage: Colspan="2">Image: Colspan="2">Image: Colspan="2">Cindy AlbertMake Payment fromImage: Colspan="2">Image: Colspan="2">Image: Colspan="2">Cindy AlbertMake Payment fromImage: Colspan="2">Image: Colspan="2">Image: Colspan="2">Image: Colspan="2">Image: Colspan="2">Image: Colspan="2">Image: Colspan="2">Cindy AlbertMake Payment fromImage: Colspan="2">Image: Colspan="2" Image: Colspan="2" I	Send Payment Pay to EnergyCorp Amount \$95.75 Due Date Jul 31, 2020 Payment Date Jul 30, 2020 From Cindy Albert Account Checking xxxx3356 This payment will be deducted from your account immediately. Send Payment Back



© 2021 The Clearing House Payments Company L.L.C. 30

Payment Successful (Full Amount) – Prototype Screens (4/5)

Receive RfP Accept RfP by ification and login to the providing one-time mobile device consent	View list of RfPs; Select RfP due and view details make payment in f		ceive payment verification; iew list of paid RfPs on the dashboard	View payment acknowledgement	
Payer Fl App		= Paye	er Fl App		
Success!	M	ly Payments	s		
Your payment has been made. Paid to EnergyCorp	େ	EnergyCorp	\$95.75 PAID 7/30 5:05 PM		
Amount \$95.75 Payment Date Jul 30, 2020 5:05pm	Q	MovieStream	PAID 7/23 11:34 AM		
Your payment has been received by EnergyCorp. To track your payment status and receive updates, go to	Q	Telco	\$175.23 PAID 7/22 7:45 PM		
www.energycorp.com/account.	Q	GymClub	\$29.99 PAID 7/16 7:57 PM		
My Payments	Q	CreditCorp	\$500.00 PAID 7/05 5:50 PM		
	Q) John Doe	\$25.00 PAID 7/04 11:15 AM		

TCH Confidential

© 2021 The Clearing House Payments Company L.L.C. 31

Payment Successful (Full Amount) – Prototype Screens (5/5)

Receive RfP Accept RfP by otification and login to the providing one-ti mobile device consent		ew details and payment in full Receive payment verification; View list of paid RfPs on the dashboard	payment ledgement
E · 17		Payer FI App My Payments	
5:17 Fri, Jul 31		EnergyCorp \$95.75 PAID 7/30 5:17 PM	
PAYER FLAPP Payment Received Your payment has been received by EnergyCorp.	now	Your payment is acknowledged as paid as of July 31, 2019 at 5:05pm. Your confirmation number is 1234567. Track your payment posting at www.energycorp.com/account.	
		MovieStream \$10.79 PAID 7/23 11:34 AM	
		✓ Telco \$175.23 PAID 7/22 7:45 PM	
		GymClub \$29.99 PAID 7/16 7:57 PM	
		CreditCorp \$500.00 PAID 7/05 5:50 PM	

TCH Confidential

2. Customer Unable to Receive an RfP – Setting the Stage

Customer Unable to Receive an RfP

A customer may not be able to receive RfPs due to several reasons. For example:

- Customer's Fl is not enabled to receive RfPs or send RTP payments
- Customer may have opted out of receiving RfPs from a particular biller
- Customer is not digitally enabled with his/her FI

FI Guidelines

Context

Customer FI should check the reason for customer being unable to receive RfPs, and advise the customer based on the below guidelines –

- If the customer's FI is not RTP payment enabled: Customer will not be able to use RTP products and services until their FI is RTP payment-enabled. Customer may be contacted by the biller for an alternative mode of bill delivery and payment in such a scenario
- If the customer has opted out of receiving RfPs from a particular biller: Customer FI may consider reminding the customer that they will not receive RfPs from this particular biller, and may guide the customer to update preferences if the customer wants to start receiving RfPs from the biller again
- If the customer is not digitally enabled with his/her FI: Customer should be advised on the next steps to become digitally enabled based on existing standard operating procedures, and set up preferences for using RTP products and services (e.g., bill pay)

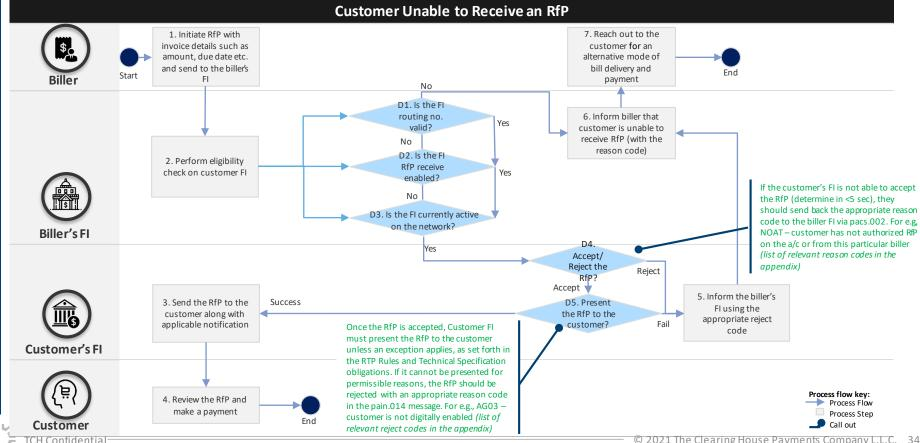


Customer Unable to Receive an RfP – Scenarios

Sce	nario	Expected action from Customer's Bank	Expected action from Biller's Bank	Expected action from Biller
1. Customer is not digitally enabled		 Accept the RfP and send back pacs.002 status message Attempt to present RfP to the customer. If RfP cannot be presented, send pain.014 with AG03. The bank may consider contacting its customer to encourage them to enroll in digital services 	 Inform the biller that customer is unable to receive the RfP, along with the reason code (pain.014 with AG03) 	 Reach out to the customer for an alternative mode of bill delivery and payment Record that the customer is not digitally enabled
2. Customer is digitally enabled but opts out	a. Opt out preferences saved for the first time	 Accept the RfP and send back pacs.002 status message Present the RfP to the customer. If the customer declines and selects 'opt out' as the reason, save preferences and send pain.014 with NARR* 	 Inform the biller that customer opted out of receiving RfPs from the biller, along with the reason code (pain.014 with NARR) 	 Save customer preferences Reach out to the customer for an alternative mode of bill delivery and payment
	b. Opt out preferences already saved with the bank	 Reject the RfP and send back pacs.002 with NOAT 	 Inform the biller that customer has not authorized RfPs on their account, along with the reason code (pacs.002 with NOAT) 	 Save customer preferences Reach out to the customer for an alternative mode of bill delivery and payment



Customer Unable to Receive an RfP – Process Flow



Context

FI Guidelines

Prototype Link

3. Customer Ignores/Declines an RfP – Setting the Stage

Customer Ignores / Declines an RfP

Once a customer receives an RfP, he/she may ignore or decline an RfP for any reason, including:

- Customer has made a payment in full through another channel
- Customer does not recognize the biller
- The requested amount is different from the invoice amount, or any other reason Note: The Sending Participant FI must include an applicable reject reason code in its response to an RfP (pain.014). *

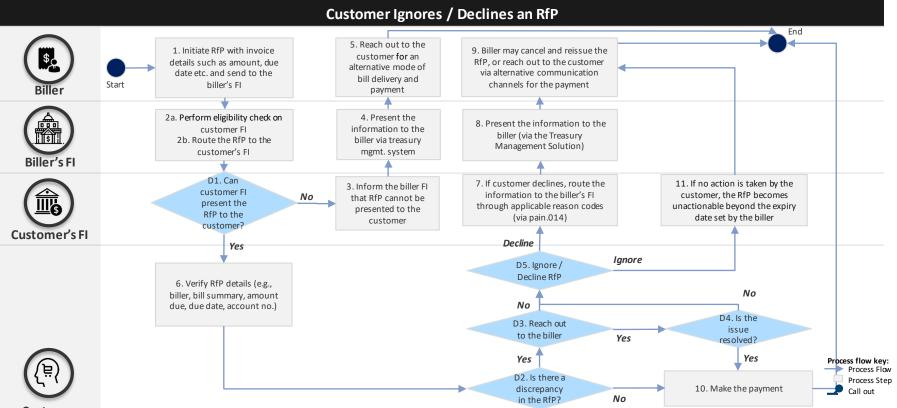
Below guidelines may be followed if a customer ignores/declines an RfP-

- Customer has made a payment in full through another channel: Customer can choose to ignore the RfP if the payment has already been made in full through another channel, which should be reflected in the biller account within the standard SLA time (associated with that payment method / channel). If no action is taken by the customer, RfP would become unactionable beyond the expiry date** (or date and time) set by the biller Note: If the RfP expires before the customer is able to make a payment, they should be advised that they may still owe a payment, to reach out to the biller to receive a new RfP for the same invoice or an updated invoice, using existing biller communication channels, and fulfill the latest RfP obligation on their bill. Biller to determine the next appropriate course of action (e.g., send a new RfP for the same invoice)
- Customer does not recognize the biller: Customer can choose to ignore the RfP received from an unknown biller and inform his/her FI about the unrecognized RfP. The Customer FI should check whether the customer has requested to receive RfPs from that biller
- The requested amount is different from the invoice amount, or the customer has paid partially through another channel: Customer can expect the old RfP to be cancelled and receive a new / reissued RfP based on updated invoice details (amount, due date, etc.). Customer may also be contacted by the biller through existing communication channels to guide on next steps

Customer Ignores/Declines an RfP

*The Response to RfP (pain.14) message specification provides certain reject reason codes that can be included in the message, as well as an option for additional narrative information. This is a mandatory field and the reject reason codes that can be included in the message, as well as an option for additional narrative information. This is a mandatory field and the reject reason codes from the RTP message specification can be incorporated into an Fl's interface for display to the customer; In a scenario where the customer does not select a reject reason code, **CUST** can be used as the default reason code in the pain.014 message sent to the biller Fl/biller **Expiry date is a mandatory field set by the biller. RTP message specification allow the biller enter date or both date and time for this field. When using both date and time, they are encouraged to set expiry date/time such that pay by date (Requested Execution Date) precedes expiry date. This would help ensure a good and consistent customer experience

Customer Ignores / Declines an RfP – Process Flow



Customer

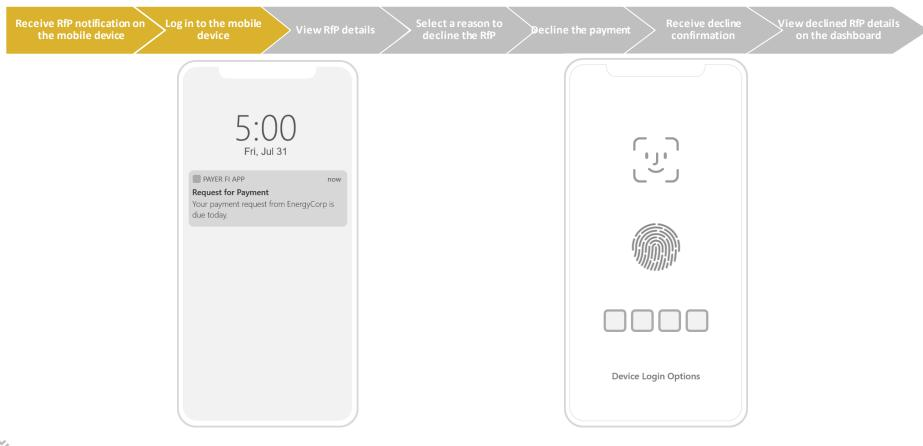
Note - RTP® 2.9 technical specifications allow the biller to set an expiration date in an RfP. If a customer does not take any action on the RfP by the expiration date set by the biller, the RfP may expire.

TCH Confidential-

TCH Confidential

SAMPLE FOR GUIDANCE

Customer Declining an RfP – Prototype Screens (1/4)



Customer Declining an RfP – Prototype Screens (2/4)

Payer Fl App		Payer Fl App
Request for Payment (Rf	P)	Decline Payment
To Cindy Amount Due Due Date Jul 3	34-5678	From EnergyCorp Amount Due \$95.75 Select a reason below for declining: I have made the payment in full through another channel. I do not recognize the biller. The requested amount is different from the invoice/bill amount. Other Enter your reason below There was a balance on my account that was supposed to be deducted from this bill. Review & Decline



Customer Declining an RfP – Prototype Screens (3/4)

EPayer FI AppDecline PaymentDecline	Payer Fl App
Decline Payment Declin	
	ine Confirmed
FromEnergyCorpYou haAmount Due\$95.75payme	ave declined this request for ent.
Reason for declining payment: Biller Amour Amour	nt \$95.75
Other Decline There was a balance on my account that Date was supposed to be deducted from this bill. Reference	Jul 30, 2020 5:05pm ence ID 2007300001
suppose Biller C	n vas a balance on my account that was ed to be deducted from this bill. Comments you for your response. We will reach out
to you o	I if required. My Payments

TCH Confidential

e n

cre

e S

Prototyp

Customer Declining an RfP – Prototype Screens (4/4)

eive RfP notification on Log in to the mobile the mobile device device	Select a reason to decline the payment Receive decline View declined RfP details on the dashboard
Payer FI App	= Payer FI App
My Payments	Request for Payment (RfP)
EnergyCorp \$95.75 DECLINED 7/30 5:05 PM	From EnergyCorp To Cindy Albert
Reason: Other There was a balance on my account that was supposed to be deducted from this bill. View Request Details	Amount Due\$95.75Due DateJul 31, 2020RfP Issue DateJul 30, 2020Reference ID23456
MovieStream \$10.79 PAID 8/23 11:34 AM	View Invoice Your EnergyCorp July 2020 Statement for account ending in 6789
Telco \$175.23 PAID 8/22 7:45 PM	Questions about this RfP? Contact EnergyCorp Customer Care at 800-234-5678
GymClub \$29.99 PAID 8/16 7:57 PM	Payment History
CreditCorp \$500.00 PAID 8/05 5:50 PM	Reason: Other There was a balance on my account that was supposed to be deducted

e n

cre

S

Prototype

4. RTP Payment Fails / Gets Rejected – Setting the Stage

Payment Fails / Gets Rejected

A customer's real time payment may fail / be rejected due to -

- a) Technical issue at the customer's FI/Sending Participant or the biller's FI/Receiving Participant side (e.g., FI not live on the RTP network when the payment is initiated, etc.)
- **b)** Specific conditions set up by the biller for the RfP sent (e.g., biller does not accept payments for an amount that exceeds the amount due specified in the RfP)

FI Guidelines

Context

Below guidelines may be followed in case a payment fails / gets rejected -

 If the payment cannot be made due to an FI's technical problem: The customer's FI may have a retry process (based on their current state business rules) in place along with appropriate customer communication. If the payment still fails, customer can be advised to try again later

Note: An alternate payment method may be suggested to customers to complete the payment in case of a payment failure (dependent upon customer FI capabilities)

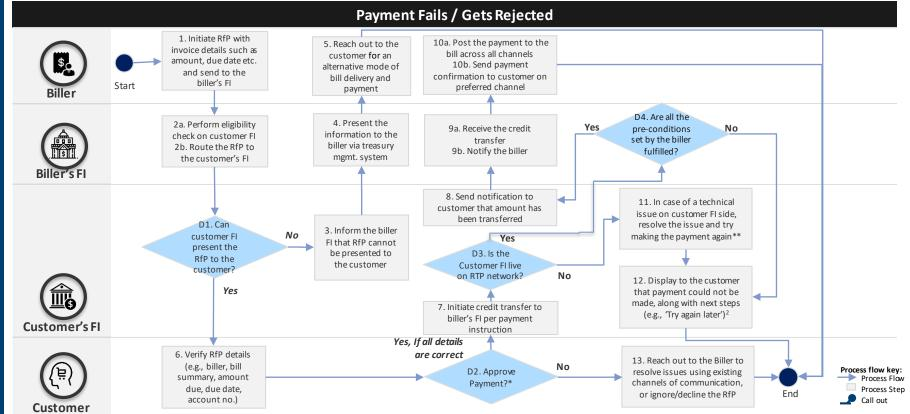
If the payment fails due to specific conditions set up by the biller: Customer should be communicated the rejection reason and advised on next steps (for e.g., please try again later, please contact the biller etc.) based on existing standard operating procedures

Prototype Link

RTP Payment Fails / Gets Rejected



RTP Payment Fails / Gets Rejected – Process Flow



Payment Cannot be Made Due to FI Technical Error

RJCT

 \equiv **Request for Payment (RfP)** From EnergyCorp **Cindy Albert** То Amount Due \$95.75 Due Date Jul 31, 2020 message RfP Issue Date Jul 30, 2020 received as Reference ID 23456 a response View Invoice in pacs.002 Your EnergyCorp July 2020 Statement for account ending in 6789 **Ouestions about this RfP?** Contact EnergyCorp Customer Care at 800-234-5678 Make Payment Decline

TCH Confidential

Payer FI App

_ Payer FI App Uh oh. We've hit a snag. Due to a technical error in the system, this payment cannot be completed. You can try again later, or, make payment another way: Contact EnergyCorp at 800-234-5677 or Go to www.energycorp.com/account **My Payments**

The customer may have to reach out to the bank or the biller depending upon the reject message displayed on this screen -

- If the payment fails due to network issues, the customer's bank may request the customer to try again later. The customer's bank may retry a transaction before requesting a customer to "Please try again later". The frequency of retries may be determined by the customer's bank based on their current state business rules
- If the payment fails due to other reasons (e.g., insufficient balance, blocked account etc.), the customer's bank should provide applicable message to the customer along with next steps (For e.g., please try again later, please call our help desk for further information, please contact the biller etc.)

© 2021 The Clearing House Payments Company L.L.C. 43

RTP Payment Fails / Gets Rejected (Pre-conditions set up by Biller) – Prototype Screens

SAMPLE FOR GUIDANCE

Receive RfP notification on **Review and make the** Payment is rejected; Check View rejected RfP **Enter payment View RfP details** the mobile device on the dashboard B2C | Bill, Manual Payment, Modified Amount \equiv Payer FI App \equiv Payer FI App Payer FI App = Payer FI App \equiv Payer FI App Request for Payment (RfP) **Payment Details** 5:03 Send Payment **Payment Error** My Payments EnergyCorp There is a problem with your payment. From EnergyCorp Pay to Pay to EnergyCorp EnergyCorp \$95.75 Wed, Jul 30 DUE TOMORROW \$95.75 \$500.00 To **Cindy Albert** Amount Amount Reason: PAYER FLAPP 3m ago \$95.75 Due Date Jul 31, 2020 Due Date Jul 31, 2020 Amount Due The amount of \$500 submitted A EnergyCorp Request for Payment exceeds the amount due Jul 31, 2020 From **Cindy Albert** Payment Date Jul 30, 2020 **REJECTED 7/30** Due Date Your payment request from EnergyCorp in the amount of \$95.75 is due on July 31st. RfP Issue Date Jul 30, 2020 From **Cindy Albert** The amount of \$500 submitted on July 30 exceeds the amount due. Make Payment from **Edit Payment** Reference ID 23456 Account Checking xxxxx3356 Select Account MovieStream \$10.79 View Invoice This payment will be deducted from PAID 7/23 11:34 AM Date Amount My Payments your account immediately. Your EnergyCorp July 2020 Statement 07-30-2020 \$500.00 for account ending in 6789 Telco \$175.23 Send Payment Back Questions about this RfP? PAID 7/22 7:45 PM Contact EnergyCorp Customer Care at 800-234-5678 Back Review & Pay ⊘ GymClub \$29.99 Decline **Make Payment** CreditCorp \$500.00



5. Customer Schedules a Payment – Setting the Stage

Customer Schedules a Payment

Context

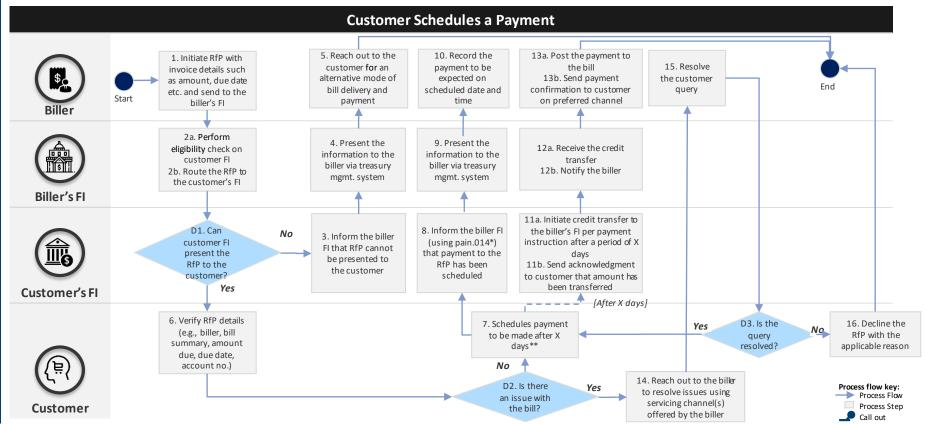
A customer may choose to schedule a payment if he/she does not want to pay it immediately, providing him / her with better control and flexibility. Once they schedule the payment, a credit transfer is made to the biller as per the scheduled date selected by the customer

Prototype Link

Customer Schedules a Payment



Customer Schedules a Payment – Process Flow



*RTP 2.9 specs allow pain.014 to be used as a positive business response to RfP (pain.013) as a notification that a payment in response to an RfP has been scheduled. Requested Execution Date and Time field can be populated to indicate when the pacs.008 can be expected (Note- Receipt of a positive pain.014 message does not guarantee that payment will be sent on the date indicated); **Customer always has the option to ignore / decline an RfP

46

SAMPLE FOR GUIDANCE **Customer Schedules a Payment for** Amount Less Than the Maximum Amount Allowed – Prototype Screens

Receive RfP notification on the mobile device

View RfP details

Payer FI App

\$25.00

54321

Decline

Select the payment date and amount: Schedule the payment

Receive confirmation for payment being scheduled

View scheduled payments on the dashboard

B2C | Credit Card, Scheduled Payment, Modified Amount

8:00 Sat, Aug 17	
PAYER FI APP	3m a

Your payment request from CreditCorp is

due on September 1st.

Request for Payment (RfP) From CreditCorp То James Smith Statement Balance \$1,259.09 Minimum Amt Due Due Date Sep 1, 2020 Issue Date Aug 17, 2020 Reference ID

View Statement

Your monthly CreditCorp statement for account ending in 1144. Payments made before 12:00 Midnight ET will be considered on time.

Questions about this RfP? Contact CreditCorp Customer Care at 800-234-5678

Make Payment

= Payer FI App

Select Payment Amount

CreditCorp

Statement Balance as of 8/17/2020 \$1,250.09

Min Payment Due 09/01/2020 \$25.00

Other Amount 500.00

Make Payment from Select Account Payment Date 雦 09-01-2020 Back to RfP Review & Pay



Schedule Payment

Pav to CreditCorp \$500.00 Amount Due Date Sep 1, 2020 From James Smith Account Checking xxxxx1221 Your payment of \$500.00 will be sent on Sep 1, 2020.

> **Schedule Payment** Back

Payer FI App

Success! Your payment has been scheduled. Payee CreditCorp Paver James Smith Amount \$500.00 Scheduled on Aug 17, 2020 Payment Date Sep 1, 2020

Reference ID 7654321

Your payment will be made to CreditCorp on the date you specified To track your payment status and receive updates, go to www.creditcorp.com/account.

My Payments

	Payer FI App	-
=	Payer FI App	
My P	ayments	
⊘ Cr	editCorp	\$500.00
SC	HEDULED 8/17, PAID 9	9/1 12:00 AM
⊘ En	ergyCorp	\$242.10

PAID 8/31 5:11 PM MovieStream \$10.79

C Telco

PAID 8/23 10:09 AM \$321.23

PAID 8/22 7:45 PM

GymClub \$29.99 PAID 8/16 9:20 PM

TCH Confidential

Customer Schedules a Payment for Amount Less Than the Maximum Amount Allowed (1/3)

SAMPLE FOR GUIDANCE

eceive RfP notification on the mobile device View	w RfP details	Select the payment date and amount Schedule the payment		Receive confirmatio payment being scheo	
Your pay	B:00 Sat, Aug 17 RFIAP Smage t for Payment ment request from CreditCorp is September 1st.		Payer FLA Request for Paym From To Statement Balance Minimum Amt Due Due Date Issue Date Reference ID View Statement Your monthly CreditCo for account ending in made before 12:00 Mi be considered on time Questions about this RfP? Contact CreditCorp Customer Co Make Payment	nent (RfP) CreditCorp James Smith \$1,250.09 \$25.00 Sep 1, 2020 Aug 17, 2020 54321 orp statement 1144. Payments idnight ET will e.	

creen

e S

Prototyp

e n cre S Ð 0 t < 0 + **r** 0

۵.

Customer Schedules a Payment for Amount Less Than the Maximum Amount Allowed (2/3)

Select the payment date and amount; Receive RfP notification on View RfP details Schedule the payment Payer FI App Payer FI App = = Select Payment Amount Schedule Payment CreditCorp Pay to CreditCorp Statement Balance as of 8/17/2020 \$500.00 Amount \$1,250.09 Sep 1, 2020 Due Date Min Payment Due 09/01/2020 From James Smith \$25.00 Checking xxxxx1221 Account Other Amount Your payment of \$500.00 will be sent on Sep 1, 2020. 500.00 **Schedule Payment** Back Make Payment from Select Account **Payment Date** 雦 09-01-2020 Review & Pay Back to RfP

SAMPLE FOR GUIDANCE

Customer Schedules a Payment for Amount Less Than the Maximum Amount Allowed (3/3)

SAMPLE FOR GUIDANCE **Receive confirmation for Receive RfP notification on** View scheduled payments View RfP details payment being scheduled on the dashboard Schedule the payment Payer FI App _ Payer FI App Success! **My Payments** Your payment has been scheduled. CreditCorp \$500.00 SCHEDULED 8/17, PAID 9/1 12:00 AM CreditCorp Payee Paver James Smith EnergyCorp \$242.10 PAID 8/31 5:11 PM Amount \$500.00 Aug 17, 2020 Scheduled on MovieStream \$10.79 Payment Date Sep 1, 2020 PAID 8/23 10:09 AM Reference ID 7654321 ⊘ Telco \$321.23 Your payment will be made to PAID 8/22 7:45 PM CreditCorp on the date you specified. To track your payment status and GymClub \$29.99 receive updates, go to PAID 8/16 9:20 PM www.creditcorp.com/account. **My Payments**

Customer Schedules a Payment for SAMPLE FOR GUIDANCE Amount More Than the Maximum Amount Allowed – Prototype Screens

Receive RfP notification on the mobile device

> View RfP details

Select the payment date and amount; Schedule the payment Payment not scheduled; View payment error details View scheduled payment error message on the dashboard

B2C | Credit Card, Scheduled Payment, Modified Amount

		E Paye
8:00		Request for P
Mon, Aug 31		From
PAYER FI APP	3m ago	Statement Balance
equest for Payment our payment request from CreditC	oro is	Minimum Amt Du
ie on September 1st.	orp is	Due Date
		Issue Date
		Reference ID
		View Statemen
		Your monthly Cre for account endir made before 12:0 be considered or
		Questions about this Rf Contact CreditCorp Cust
		Make Payn

Paver FI App

Select Payment Amount

CreditCorp

Statement Balance as of 8/17/2020 \$125.44

Min Payment Due 09/01/2020 \$25.00

Other Amount 750.00

• Make Payment from Select Account Payment Date

09-01-2020

≡	Payer FI App	
Sched	lule Payment	
Pay to		CreditCorp
Amount		\$750.00
Due Dat	e	Sep 1, 2020

Your payment of \$750.00 will be sent

Send Payment

James Smith

Back

Checking xxxxx1221

From

Account

on Sep 1, 2020

Payer FI App

Payment Error

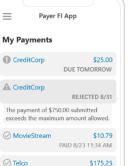
The receiver of your payment rejected it for the following reason:

The payment of \$750.00 submitted exceeds the maximum amount allowed.

You can edit the payment and retry, or, contact the receiver for other payment options.

Edit Payment

My Payments



\$175.23 PAID 8/22 7:45 PM

GymClub \$29.99 PAID 8/16 7:57 PM

CreditCorp \$500.00 PAID 8/05 5:50 PM



Prototype Screen

TCH Confidential

Customer Schedules a Payment for Amount More Than the Maximum Amount Allowed (1/3)

Receive RfP notification on View RfP details the mobile device Schedule the payment Payer FI App Request for Payment (RfP) CreditCorp From Sat, Aug 17 То James Smith Statement Balance \$1,250.09 PAYER FI APP 3m ago **Request for Payment** Minimum Amt Due \$25.00 Your payment request from CreditCorp is Due Date Sep 1, 2020 due on September 1st. Issue Date Aug 17, 2020 Reference ID 54321 🔀 View Statement Your monthly CreditCorp statement for account ending in 1144. Payments made before 12:00 Midnight ET will be considered on time. Questions about this RfP? Contact CreditCorp Customer Care at 800-234-5678 Decline **Make Payment**

SAMPLE FOR GUIDANCE

rototype Screen

٩

Customer Schedules a Payment for Amount More Than the Maximum Amount Allowed (2/3)

SAMPLE FOR GUIDANCE

Receive RfP notification on the mobile device View RfP details	Select the payment date and amount; Schedule the payment	Payment not scheduled; View payment error details View payment error details
Payer FI App		Payer FI App
Select Payment Amount CreditCorp Statement Balance as of 8 \$125.44 Min Payment Due 09/01/x \$25.00 Other Amount 750.00 Make Payment from Select Account Payment Date 09-01-2020 Review & Pay Back	2020 Pay to Amount Due Dat Account Your p sent or	te Sep 1, 2020 James Smith



Prototype Screen

Customer Schedules a Payment for Amount More Than the Maximum Amount Allowed (3/3)

deceive RfP notification on the mobile device View RfP details	Select the payment date and amount; Schedule the payment	Payment not scheduled; View payment error detail	View scheduled payment error message on the dashboard
Payer FI App Payment Error	≡ Paye My Payments	er Fl App	
The receiver of your payment rejected it for the following reason:	CreditCorp	\$25.00 DUE TOMORROW	
The payment of \$750.00 submitted exceeds the maximum amount allowed.	A CreditCorp	REJECTED 8/31	
You can edit the payment and retry, or, contact the receiver for other payment options.	The payment of \$ exceeds the maxim	750.00 submitted num amount allowed.	
Edit Payment	⊘ MovieStream	\$10.79 PAID 8/23 11:34 AM	
My Payments	⊘ Telco	\$175.23 PAID 8/22 7:45 PM	
	⊘ GymClub	\$29.99 PAID 8/16 7:57 PM	
	⊘ CreditCorp	\$500.00 PAID 8/05 5:50 PM	

6. Customer Makes an Erroneous Payment – Setting the Stage

Customer makes an Erroneous Payment

Customers may make an erroneous payment in cases such as -

- Customer accidently adding a zero and paying more than was requested by the biller in the RfP
- Duplicate payment made (one through the RfP received, and another through a different payment channel)

In such cases, the customer may seek a refund for the payment made in error

Fl Guidelines

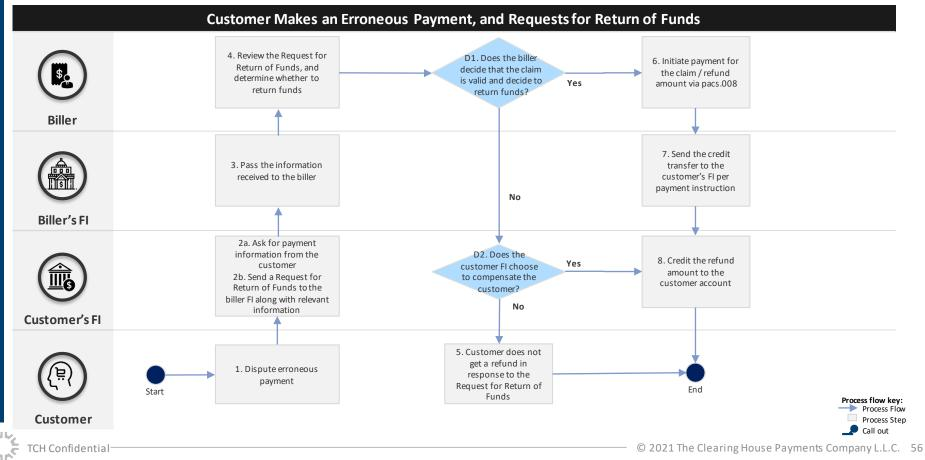
CH Confidentia

Context

Below guidelines may be followed by the customer FI (as appropriate) -

- An FI may use the Request for Return of Funds process to request the Receiving FI to return the payment that was made in error. (Consumers may have rights under Regulation E for errors caused by the Sending FI)
 - Customer may report the erroneous payment to his/her FI
 - □ Customer FI may send a Request for Return of Funds message to attempt to recover funds from the Biller FI in the event of a customer dispute regarding an RTP payment
 - □ It is a Biller FI's decision whether it will return funds in response to a Request for Return of Funds; returning funds in response to a Request for Return of Funds is always voluntary
 - In some cases, the Biller FI will choose to return funds. In other cases, the Biller FI will choose not to return funds and the customer FI may choose to compensate its customer anyway. In such cases the customer FI will absorb the cost associated with compensating its customer
- An FI may also advise customers to reach out to the biller for refunds, which may be handled by billers based on existing business processes and policies. Biller should inform the customer about the refund status based on existing standard operating procedures

Customer Makes an Erroneous Payment – Process Flow



7. Biller Cancels an Already Issued RfP – Setting the Stage

Biller Cancels an Already Issued RfP

A biller may cancel an existing RfP for various reasons including: -

- Customer received an RfP with incorrect bill details (e.g., amount, date, etc.)
- Customer has already paid the bill partially through another channel. In this case, the biller may cancel the existing RfP, and reissue another RfP with the updated bill amount due

Note: 1) Biller may use existing communication channels to inform the customer of the reason for cancelling the existing RfP, and i ssuing a new one

FI Guidelines

^مااال

Context

Below guidelines should be followed in case the existing RfP is canceled by the biller -

- Biller FI may use appropriate reason code* to convey the reason for cancelation to the customer FI
- The customer may view the cancelled RfP but may not be able to respond to it with an RTP payment (the customer may make a payment based on next steps communicated by the biller. E.g., make a payment via another channel, make a payment to the new/reissued RfP, etc.)

Note: 1) Biller should communicate to the customer (through standard communication channels) about the reason for cancelling an existing RfP, and provide applicable reference document / bill
 2) Customer should refer to the latest RfP along with biller communication to decide on next steps

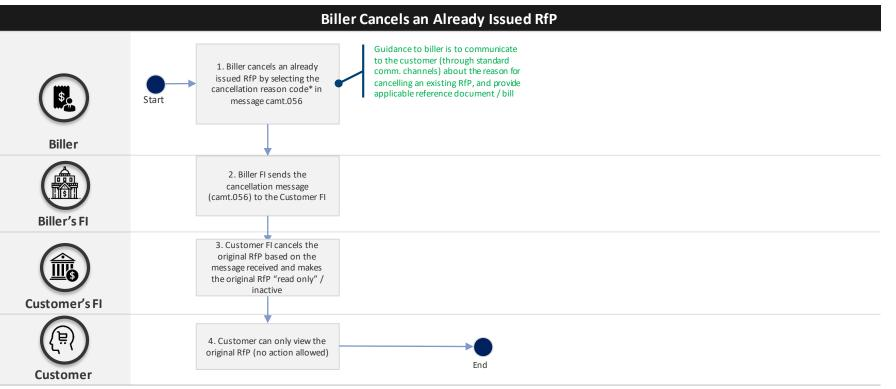
Prototype Link

Biller Cancels an Already Issued RfP

*Examples of camt.056 reason codes: AM09 – Amount in RfP not correct, DUPL – Creditor FI sent two RfPs (duplicate), UPAY – Customer paid using another channel. After cancelling an already issued RfP, a biller may choose to send a new RfP to the customer using pain.013 message for a scenario where the amount was incorrect (AML9)

TCH Confidential—

Biller Cancels an Already Issued RfP – Process Flow



Note – *A biller may choose to cancel an RfP for various reasons; biller FI may use the appropriate reason code to convey the reason of cancellation to the customer FI e.g., AM09– Amount in RfP not correct, DUPL – Creditor FI sent two RfPs (duplicate), UPAY – Customer paid using another channel. After cancelling an already issued RfP, a biller may choose to send a new RfP to the customer using pain.013 message for a scenario where the amount was incorrect (AML9)



Biller Cancels an Already Issued RfP – Prototype Screens

e n

cre

S Ð tур

0 + r o ۵.

> PAYER F Request fo Your paym been cance

TCH Confidential

fP cancellation notification on the mobile device	> View cancelled RfP on the dashboard		Select cancelled RfP to view details	
	Payer Fl /	App	Payer F	П Арр
3:00	My Payments		Request for Pay	r ment (RfP)
Thu, Jul 31	EnergyCorp CANCEL	\$95.75 LED 7/31 3:00 PM	From	EnergyCorp Cindy Albert
PP now Payment Cancelled request from EnergyCorp has	GasCorp	\$37.84 DUE TODAY	Amount Due Due Date	\$95.75 Jul 31, 2020
l.	O UtiliCorp	\$121.50 PAID 7/22 5:23 PM	RfP Issue Date Reference ID	Jul 30, 2020 23456
	InternetBiz	\$79.40 PAID 7/27 5:15 PM	View Invoice Your EnergyCorp Jul	y 2020 Statement
	Some MovieStream	\$10.79 PAID 7/22 8:01 PM	for account ending i Questions about this RfP? Contact EnergyCorp Custom	
	⊘ Telco	\$175.23 PAID 7/22 7:45 PM	Payment	History \$95.75
	GymClub	\$29.99 AID 7/16 7:57 PM		ELLED 7/31 3:00 PM
	⊘ CreditCorp	\$500.00	800-234-5678 for p	

Other Design Topics and Guidelines



© 2021 The Clearing House Payments Company L.L.C. 60

RfP Expiry Date and Time

Background & Problem Statement

- Expiry Date is a mandatory field in the pain.013 message set by the biller. This helps Customer FI to determine the date or date and time beyond which the Customer FI should no longer allow the Customer to make a payment
- RTP[®] 2.9 message specifications allow the biller to enter the date or both date and time for this field. FIs requested guidance on usage of Expiry date field in an RfP

Guidance

Expiry date denotes the date or date and time **beyond** which the Debtor FI should no longer allow the debtor to make a payment that references a particular Request for Payment message. Below are some of the scenarios:

Scenarios:

Scenario 1: Only date present :

- RfP should remain actionable up until 23:59 ET on the expiry date set by the biller
- For e.g., If the expiry date set by the biller is June 7, allow the customer to make the payment until 23:59 ET on June 7

Scenario 2: Both date and time present:

- $\circ~$ RfP should remain actionable up until the time on the date provided
- For e.g., If the expiry date set by the biller is June 7, 14:00 ET, allow the customer to make the payment until 13:59 ET on June 7
- Note: When using both date and time, billers are encouraged to set expiry date/time such that pay by date (Requested Execution Date) precedes expiry date. Customer FIs should also be cognizant of displaying pay by date and expiry date appropriately to ensure a good and consistent customer experience. For instance, if pay by date on the RfP is June 8, biller should choose a later late as the expiry date (e.g., next statement date)

Note: All available date-time fields follow the same format '**YYYY-MM-DDThh:mm:ss**'. All message processing dates are required to be set to **Eastern Time** (ET) and follow **24-hour** clock format

Note: Product usage of expiry date field in RTP message specification will be updated in the next release to say, "The date or date and time beyond which the Debtor FI should no longer allow the debtor to make a payment that references this Request for Payment message"

Amount Modification Allowed Field

Background & Problem Statement

Default Value for Amount Modification Allowed (AmtModAllwd) field

RfP originator could control partial payment option via setting AmtModAllwd (Amount Modification Allowed) flag to true or False where true means Amount could be modified by the Debtor and false means otherwise

Guidance

- In the case where the PmtCond is leveraged by the sender of the RfP for the purpose of setting the AmtModAllwd variable the receiver should take the following action:
 - AmtModAllwd=True -> make the amount field editable for the customer
 - AmtModAllwd=False->make the amount field not-editable for the customer
- As part of the bill pay work, we expect that if PmtCond is leveraged for the purpose of AmtModAllwd that the other conditions would be:
 - o EarlyPmtAllwd = True
 - GrnedPmtReqd = False
- In the case where PmtCond is not leveraged at all, the guidance we have provided to the banks that are participating in the Bill Pay work is that:
 - $\circ~$ If PmtCond is Null, then by default make the Amount field editable for the customer



Biller ID

Background & Problem Statement

What is a Biller ID?

TCH Confidential

- Financial institutions use a combination of merchant (biller's) name, address and the billing account of customer with merchant (biller) to uniquely identify a merchant/biller for Biller identification in Bill Pay.
- Biller ID helps identify the right biller for various workflows:
 - Match / identify the true biller in case of any M&A activity or name changes
 - Enable BSPs to reconcile transactions
 - o Build opt-out logic for RfP
- Field in the RfP message (pain.013), that can be used as a biller ID, should be flexible enough to identify different business units within a single legal entity

Guidance

The go forward plan is to use Rmtid field (35 char) corresponding to 2.862 field in pain.013 message to capture biller ID as aligned with the RfP working group on Apr 21, 2021

- A leading indicator (BID) will be used to denote the usage of this field for biller ID (BID is not considered part of the biller ID- it is just an indicator)
- o This biller ID will act as a unique identifier for the biller
- FIs using this field (2.862) for the purpose of biller ID will not be able to use remittance with pain.013 in the same message
- RmtID in our specs today is used for linking a message (pain.013) to a REMT.001 message
- Based on the current message mapping specs, the field (2.1317) is available in the pacs.008. Banks are encouraged to code Biller ID such that it can roundtrip and hence be available in pacs.008
- In parallel, TCH will investigate a bespoke field to capture the biller ID (would require updates to RTP[®] message specification)

Retail Send Limits

1. Biller sends an RfP for \$25K for the down payment of a house

ics

Тор

C

60

•---

S

Ð



RfP successfully sent

Payment cannot be made due to lower retail send limit set by Customer FI



2. Customer receives an RfP for a bill of \$25K, but their retail FI daily limit is set at \$10K

3. FI may not allow them to respond to that RfP because the amount is higher than the daily send limit even though the customer may have the required funds in their account

Background & Problem Statement

- The transaction value limit set by RTP[®] network is \$100K for a payment on the network. But currently, retail FIs have set different send limits for payments. These limits vary by products and customers and is based on their risk appetite and customer score
- Some banks set a daily send limit for RfPs, and some have recently increased the send limit for their customers
- An RfP with a bill amount higher than the risk appetite of the retail FI may not allow customer to respond to the RfP, leading to potential degradation in customer experience (despite higher network limits)
- The biller is not privy to the send limits set for each customer/bank. This may result in a poor and confusing experience
- The purpose is to identify principles, banks may consider to help create a consistent experience for consumers paying by RFP. Banks must, however, make their own individual determinations about appropriate send limits for their customers

Guidance

- Setting lower send limits for RfP can potentially degrade the experience for the end customer and cause confusion for the biller
- Retail FIs may have different approaches to address this issue in the short term
- In the long run, retail FIs may consider changing send limits based on billers
- Note that RTP[®] network is a credit push system, only a payor / customer can initiate a payment (and may do soin response to a Request for Payment). Direct debits cannot be made through the RTP[®] network thereby reducing the risk of unauthorized payments
- Furthermore, RTP[®] Operating Rules are intended to prevent misuse of RfPs; these RfPs are initiated for a "legitimate purpose" and are not fraudulent, a busive or unlawful

Customer Eligibility

1. Biller sends an RfP, routed to a receive enabled Customer FI. Biller has no way of determining if the end customer will be able to view the RfP

S

<u>с</u>

Top

C

60

•---

S

Ð



RfP successfully sent

RfP is rejected as customer in unable to view the RfP



2. Once an RfP is received, Customer Fl conducts an eligibility check at the customer account level and determines that the customer is not digitally enabled

3. RfP sent by the biller is rejected with the appropriate reason code

Background & Problem Statement

- Currently, a Biller FI performs an eligibility check on the Customer FI before routing an RfP through the RTP[®] network. This RT level check helps determine the following three things:
 - o Is the FI routing number valid?
 - o Is the FI RfP receive enabled?
 - o Is the FI currently on the network?
- These checks do not determine the eligibility at the customer account level. The RfP is routed to the eligible FI and further checks on the customer eligibility are done by the Customer FI. This may lead to challenges in bill presentment and result in RfP rejects if a customer is not digitally enabled even when their FI is receive enabled

Guidance

- Customer FI should determine the customer eligibility at the account level when an RfP is received
- It is billers' responsibility to capture payment preferences for RTP[®] from their customers. It is assumed that customers will only sign up for receiving RfPs from the billers if they are digitally enabled/active us er of digital banking channels
 - Billers should consider whether updates to customer terms/agreements are needed
- If the customer is not digitally enabled when an RfP is received, the FI may consider advising the customer on the next steps to become digitally enabled based on existing standard operating procedures, and set up preferences for using RTP products and services (e.g., bill pay)
- In the short term (<1 year), FIs may not need to depend on the eligibility checks as TCH is coordinating the effort to understand the availability across participating customer segments. In the long term, FIs need to identify the roll out plan for enablement of different segments before they get certified on the RTP[®] network

Biller Address and Zip Code

Background & Problem Statement	Guidance
 Biller Address and 5+4 Zip Code Inclusion Financial institutions use a combination of merchant (biller's) name, address and the billing account of customer with merchant (biller) to uniquely identify a merchant/biller for Biller identification in Bill Pay 	 For Bill Pay related transactions we are requesting that financial institutions supporting the send of Request for Payments include the address and the full 9-digit zip code (Zip 5+4) for the biller in the pain.013
 The RTP network does not mandate the use of Debtor/Creditor address fields in an RfP message. If Debtor/Creditor address fields are populated, a Zip Code is required. However, the use of a 5+4 Zip Code is not mandated 	



Phased Approach for RTP® Bill Pay Production Launch



© 2021 The Clearing House Payments Company L.L.C. 67

Proposed Approach for RTP[®] Bill Pay Production Launch

	1. Pre-Production	2. Production Validation	3. Product Launch	
Description	 Complete required testing and certifications in a test environment to ensure Fl application(s) meet all RTP® message formatting and interface requirements Recertify if any change is made pertaining to RTP® payment processing 	 Test the basic RTP® Bill Pay functionalities by conducting a round trip transaction over the RTP® network in the production environment Typical timeline for this phase is 1-2 weeks 	 Launch of RTP® Bill Pay capabilities to all customers across different business segments available to receive RfPs and send credit transfer All processes (e.g., payment posting, customer query management) are expected to be automated to support a large volume of transactions 	
Key Activities	1. Internal Testing and Recertification	2.1 Complete Biller Onboarding2.2 Complete Testing with the Biller	 3.1 Complete Onboarding and Communication for billers and customers 3.2 Align on BAU (people, process, technology) activities 	
Potential Customer Cohorts	- NA	 Participants from Customer FI, Biller FI and the network (Friends and Family) 	 All RTP[®] enabled customers across all the segments 	
Customer Cohort Identification and Onboarding Process	• NA	 Biller to identify customers based on the list of enabled routing numbers 	 Customers to be onboarded - BAU (e.g., 'Push or opt out', OR 'Pull or opt in') 	
	Mandatory	andatory To be determined by FIs based on their Program Management processes*		
		*It is recommended that FIs and their biller partners take an informed decision on the timelines and the set of activities for each phase for successful Product Launch e.g., choose to conduct a Controlled Production Launch (with a small cohort of customers) and/or scale up to conduct Full-scale Production Launch if required. FIs should consult with their own legal and compliance representatives to review the risks and legal issues the service may raise.		
🍾 TCH Confidential 🔶	Interim Review \bigcirc Go/ No-Go Decision	n 🔶 Key Milestone	© 2021 The Clearing House Payments Company L.L	

RTP

68

Appendix



RTP[®] BillPay Payment Flows

Access the samples below for click-through prototypes of RTP BillPay payment flows.

<u>Customer Receives an RfP and Makes a Successful Payment (in full)</u> https://theclearinghouse.invisionapp.com/console/share/PV1Q775B37/495152364

Payment Successful (Partial / Modified Amount) https://theclearinghouse.invisionapp.com/console/share/PV1Q775B37/495310228

Payment Successful (Minimum Amount) https://theclearinghouse.invisionapp.com/console/share/PV1Q775B37/495873297

<u>Customer Ignores/Declines an RfP</u> https://theclearinghouse.invisionapp.com/console/share/PV1Q775B37/495943844

<u>RTP Payment Fails / Gets Rejected</u> https://theclearinghouse.invisionapp.com/console/share/PV1Q775B37/495942812

Customer Schedules a Payment

https://theclearinghouse.invisionapp.com/console/share/PV1Q775B37/495871163

Biller Cancels an Already Issued RfP

https://theclearinghouse.invisionapp.com/console/share/PV1Q775B37/495943157



Organization

and

Financial Planning

Security

Customer feedback on desired features (1/2)

An individual FI may choose to enable features from the below customer wish list based on their desire to differentiate thems elves and offer better customer experience*

Features requested by customers during the testing phase Ability to calculate interest rate penalties and flat late fees compared across bills Ability to provide guidance from the FIs on which bill payments to make (to reduce interest rates or pay off near-zero remaining balances) Ξ. Ability to send biller notifications and explanations for interest rate changes Ability to provide alerts of any changes in the biller's policies or fee structure • Ability to provide visibility into flexible bill deadlines or bills without late fee Ξ. Ability to send notification for bill payments that will affect credit scores Ability to update on weekly or monthly bank account balances Ability to prioritize the RfPs (e.g., based on due date, late fee, etc.) and use the bill pay calendar view for planning (including offline viewing) Ability to sync/integrate bill pay calendar with phone/apple, Google, and/or Outlook calendars Ability of the customer to set preference on certain deposit money to get auto-allocates to bill pay Ability to provide bank alerts of risk of overdraft Ability to round up bill payments and deposit the rounding into a savings account Ability to provide help during tax time with organizing deductions Ability to provide notifications of suspicious activity or security breaches

- Ability for the system to time-out when not in use for security purposes
- Ability for customers to use unique one-time codes, voice recognition, and/or 4 digit codes for extra log-in security

© 2021 The Clearing House Payments Company L.L.C. 71

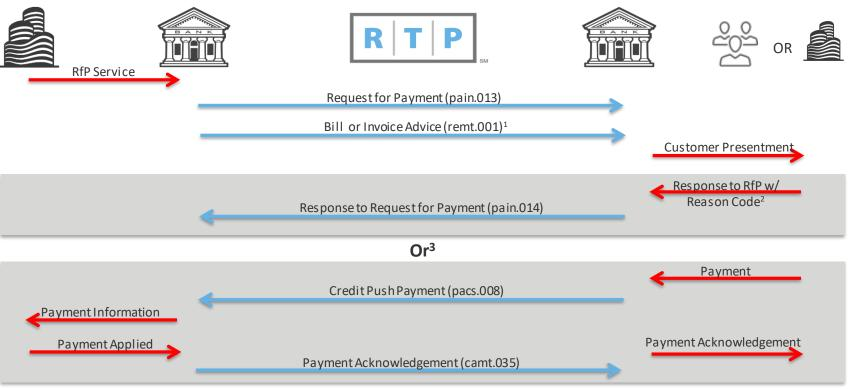
*These features are not part of existing RTP® Bill Pay capabilities

Customer feedback on desired features (2/2)

An individual FI may choose to enable features from the below customer wish list based on their desire to differentiate thems elves and offer better customer experience*

		Features requested by customers during the testing phase
RfP	•	Ability to indicate to the customer that an RfP exists in case customer attempts to use an alternative (to RfP) to pay for his / her bill
Initiate F	•	Ability to "snooze" bill pay notifications received by the customer
Init	•	Ability to send notification for when contracts with billers are ending in advance of an auto-renewal so that customers can change elected service(s)
t	•	All methods of directly contacting the biller customer service (call, chat, email, website)
Approve Payment Instructions	•	Ability for a customer to view an RFI drop down (customized by the biller) with common queries raised to the biller
prove Paym Instructions	•	Ability to use self-service RFIs for bill inquiries and exception handling
pprov Inst	•	Ability to receive "read receipts" from the biller once an RFI message is read
Ā	•	Ability to use "quick pay"/Apple Pay capabilities to use RTP® to pay for common goods (like groceries, etc.)
t sment	•	Ability to view, search and run reports on historical bill payments (requested period is up to 6 months) using several search parameters e.g., name of biller
Payment Acknowledgment	•	Ability to view promotions and offers in the form of contextual message along with the acknowledgment message from the biller
Ackno	•	Ability to export the payment confirmation to maintain records offline or outside of the bank app

RTP[®] Bill Pay Message Flow



Note:

- 1 A bill or invoice is optional related to a Request for Payment and can be included as a remote link on the pain.013 or as a stand alone message via the remt.001
- 2-Response could be initiated by the customer's FI or the customer
- 3 The customer could initiate a response, payment or choose to do nothing related to received Request for Payment

List and Usage of ISO and Proprietary Reason Codes

ISO Message	Reason Code	Description and Usage
Pacs.002	AG03	Transaction type not supported / authorized on this account – This is used by RTP® if the FI is not supporting/certified for RfP. Could also be used by FI to indicate end customer account does not support. In this case, the FI will have to determine in < 5 seconds if customer is not digitally enabled. If not, FI could accept the RfP and send back pain.014 with a reject code (refer to pain.014 codes)
	AM09	Amount received is not the amount agreed or expected
	AM14	Transaction Amount exceeds limit agreed between FI and client. This is used to reject a pain.013 if the amount exceeds the amount that the payer would be permitted (by the payer FI) to send in a pacs.008
	NOAT	Receiving Customer Account does not support/accept this message type. Used in response to a Request for Payment when the Debtor customer has not a uthorized RFP on the account or for the particular initiator of the RFP
Pain.014	AC06	Blocked account; Account specified is blocked, prohibiting posting of transactions against it
	AG01	Transaction forbidden on this type of a ccount (formerly NOAT / NoAgreement)
	AG03	${\sf Transaction} type {\sf not} {\sf supported} / {\sf authorized} {\sf on} {\sf this} {\sf account-to} {\sf be} {\sf used} {\sf for} {\sf customer} {\sf not} {\sf digitally} {\sf enabled}$
	AM09	${\sf Amountreceivedisnottheamountagreedorexpected-usedbycustomerif problemwithamountoftheRFP}$
	CUST	Customer Indicates Payment will not be made
	MD07	End Customer Deceased
	NARR	Narrative reject with additional information provided
	SL12*	Creditor on black-list of debtor [Exact description to be updated]
Camt.056	AM09	Wrong Amount – Amount in Request for Payment was not correct
	DUPL	Duplicate – Creditor FI submitted a second unique RFP for a single customer request
	UPAY	Undue Payment – Payment has been made through a nother payment channel

*To be part of pain.014 message spec changes in the 2022 release